

21.07.17 Sandecja Nowy Sącz 0:0 Arka Gdynia



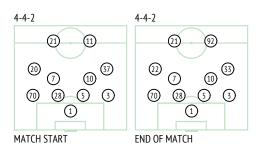




Average positions of players

Sandecja Nowy Sącz

1	Gliwa	
70	Brzyski	
28	Piter Bucko	
5	Szufryn	
3	Kuban	
7	Baran	
10	Trochim	
20	Danek	'45∽
37	Dudzic	'6 5 ∽
21	Cetnarski	
11	Korzym	'65₩
22	Mraz	'45 ^
33	Kasprzak	'6 5 ^
92	Kolev	'65 ^

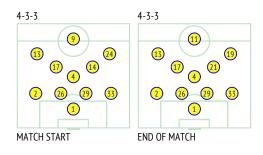






Arka Gdynia

1	Steinbors	
2	Socha	
26	Danch	
29	Marcjanik	
33	Zbozien	
4	Soldecki	
17	Marciniak	
14	Nalepa	'63∽
13	Piesio	
24	Kun	'87~
9	Ruben Jurado	'63∕
21	Kakoko	'63^
11	Siemaszko	'6 3^
19	Jazvic	'87^

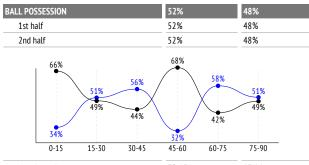


ArkaGdynia 🕈

Main statistics

SHOTS / ON TARGET	7/3	11/5
1st half	3/1	4/2
2nd half	4/2	7/3
0-15 15-30 30-45	2 45-60 60-75	3 1 75-90
Shots wide	2	2
Blocked shots	2	4
Shots from the box / on target	3/1	3/2
Average distance to the goal, m.	19.5	23.7
Fouls	10	15
Yellow / red cards	1/0	-
Offsides	1	-
Corners	4	3

Ball possession



Positional attacks	79/5 6%	63/6 10%
Counter-attacks	14/0 0%	19/3 16%
Set piece attacks	11/2 18%	11/2 18%
Free-kick shots / on target	-	1/0 0%
Free-kick combinations	4/1 25%	3/0 0%
Corner combinations	4/1 25%	3/0 0%
Penalties / scored	-	-

E	ТОР	-3 InStat Index	3
70 Brzyski	267	2 Socha	303
28 Piter Bucko	265	1 Steinbors	268
1 Gliwa	264	29 Marcjanik	264

E	TOP-3 Sh	TOP-3 Shots / on target		
7 Baran	1/1 100%	13 Piesio	3/2 67%	
11 Korzym	1/1 100%	24 Kun	3/1 33%	
70 Brzyski	1/1 100%	14 Nalepa	3/1 33%	

	TOP-	3 Passes	and the second s	
7 Baran	59/51 86%	2 Socha	54/47 87%	
70 Brzyski	62/47 76%	17 Marciniak	51/40 78%	
3 Kuban	49/41 84%	4 Soldecki	45/39 87%	

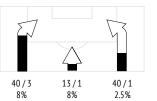
Passes

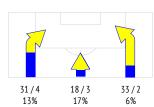
PASSES / ACCURATE	433 / 345	80%	445 / 359	81%
1st half	233 / 198	85%	238 / 209	88%
2nd half	200 / 147	74%	207/150	72%
Key passes	8 / 5	63%	10/4	40%

Challenges

CHALLENGES	188 / 89	47%	188 / 99	53%
1st half	93 / 45	48%	93 / 48	52%
2nd half	95 / 44	46%	95 / 51	54%
Air challenges	84/41	49%	84/43	51%
Ground challenges	104/48	46%	104 / 56	54%
Dribbles / successful	26/11	42%	18/11	61%
Tackles / successful	25 / 14	56%	35 / 24	69%
Lost balls / in own half	68/12		69/14	
Recovered balls / in opp. half	64/13		57/8	

FLANKS OF ATTACKS





Key performance indexes





TOP-3 Key passes	



3/2	67%	4	Soldecki	1/1	100%
2/1	50%	24	Kun	1/1	100%
1/1	100%	11	Siemaszko	1/1	100%
	2/1	3 / 2 67% 2 / 1 50% 1 / 1 100%	2 / 1 50% 24	2 / 1 50% 24 Kun	2/1 50% 24 Kun 1/1

61	TOP-3	Challenges	THE REAL
28 Piter Bucko	21/17 81%	29 Marcjanik	20/17 85%
10 Trochim	20/12 60%	4 Soldecki	26/14 54%
5 Szufryn	18/10 56%	33 Zbozien	20/13 65%

E.	ТОР	-3 Dribbles					
10 Trochim	4/3 75%	13 Piesio	3/2 67%				
70 Brzyski	3/2 67%	24 Kun	3/2 67%				
37 Dudzic	6/1 17%	4 Soldecki	2/2 100%				



Sandecja Nowy Sącz

	INSTAT INDEX	Minutes played	Goals	Assists	Shots / on target	Fouls	Fouls suffered	Offsides	Passes / accurate	Key passes	Received passes	Challenges / won	Air challenges	Ground challenges	Dribbles / successful	Tackles / successful	Lost balls	Recovered balls
1 Gliwa	264	'97	-	-	-	-	-	-	28/26 93%	-	10	-	-	-	-	-	-	-
70 Brzyski	267	'97	-	-	1/1 100%	-	-	-	62/47 76%	-	37	14/8 57%	4/3 75%	10/5 50%	3/2 67%	4/2 50%	-	-
28 Piter Bucko	265	'97	-	-	-	2	-	-	45/41 91%	-	32	21/17 81%	11/8 73%	10/9 90%	-	5/4 80%	-	-
5 Szufryn	211	'97	-	-	-	1	1	-	40/30 75%	-	33	18/10 56%	12/6 50%	6/4 67%	1/1 100%	2/2 100%	-	-
3 Kuban	263	'97	-	-	-	-	2	-	49/41 84%	-	22	16/9 56%	5/4 80%	11/5 45%	3/1 33%	3/2 67%	-	-
7 Baran	244	'97	-	-	1/1 100%	2	1	-	59/51 86%	-	44	16/8 50%	10/7 70%	6/1 17%	-	4/0 0%	-	-
10 Trochim	253	'97	-	-	1/0 0%	1	1	1	46/33 72%	-	32	20/12 60%	7/4 57%	13/8 62%	4/3 75%	1/1 100%	-	-
20 Danek	186	'46	-	-	1/0 0%	-	1	-	8/4 50%	-	11	11/3 27%	4/1 25%	7/2 29%	2/1 50%	1/0 0%	-	-
37 Dudzic	209	'65	-	-	1/0 0%	1	2	-	13/11 85%	1/1 100%	19	13/3 23%	3/0 0%	10/3 30%	6/1 17%	1/1 100%	-	-
21 Cetnarski	244	'97	-	-	1/0 0%	2	-	-	31/29 94%	-	37	12/4 33%	6/2 33%	6/2 33%	-	2/1 50%	-	-
11 Korzym	212	'65	-	-	1/1 100%	-	2	-	13/8 62%	-	20	18/7 39%	6/1 17%	12/6 50%	4/1 25%	1/1 100%	-	-
22 Mraz	187	'50	-	-	-	1	-	-	16/11 69%	1/0 0%	19	11/3 27%	5/2 40%	6/1 17%	-	1/0 0%	-	-
33 Kasprzak	183	'31	-	-	-	-	2	-	18/10 56%	-	18	6/1 17%	2/0 0%	4/1 25%	1/0 0%	-	-	-
92 Kolev	214	'31	-	-	-	-	1	-	5/3 60%	-	11	12/4 33%	9/3 33%	3/1 33%	2/1 50%	-	-	-

Arka Gdynia

	INSTAT INDEX	Minutes played	Goals	Assists	Shots / on target	Fouls	Fouls suffered	Offsides	Passes / accurate	Key passes	Received passes	Challenges / won	Air challenges	Ground challenges	Dribbles / successful	Tackles / successful	Lost balls	Recovered balls
1 Steinbors	268	'97	-	-	-	-	-	-	32/26 81%	-	13	1/1 100%	1/1 100%	-	-	-	-	-
2 Socha	303	'97	-	-	2/1 50%	1	-	-	54/47 87%	-	23	16/13 81%	4/3 75%	12/10 83%	1/1 100%	5/5 100%	-	-
26 Danch	232	'97	-	-	-	1	-	-	43/37 86%	-	36	5/3 60%	4/2 50%	1/1 100%	-	1/1 100%	-	-
29 Marcjanik	264	'97	-	-	-	2	2	-	31/26 84%	-	22	20/17 85%	9/8 89%	11/9 82%	-	6/4 67%	-	-
33 Zbozien	251	'97	-	-	-	1	-	-	40/31 78%	-	16	20/13 65%	10/8 80%	10/5 50%	2/2 100%	5/2 40%	-	-
4 Soldecki	253	'97	-	-	-	-	-	-	45/39 87%	1/1 100%	33	26/14 54%	14/8 57%	12/6 50%	2/2 100%	2/1 50%	-	-
17 Marciniak	194	'97	-	-	-	4	-	-	51/40 78%	-	47	19/7 37%	11/3 27%	8/4 50%	-	4/3 75%	-	-
14 Nalepa	200	'64	-	-	3/1 33%	-	-	-	43/33 77%	-	36	4/2 50%	-	4/2 50%	2/0 0%	2/2 100%	-	-
13 Piesio	249	'97	-	-	3/2 67%	2	1	-	42/31 74%	2/0 0%	44	22/12 55%	8/5 63%	14/7 50%	3/2 67%	4/2 50%	-	-
24 Kun	234	'88	-	-	3/1 33%	2	1	-	20/18 90%	-	30	20/5 25%	5/0 0%	15/5 33%	3/2 67%	4/2 50%	-	-
9 Ruben Jurado	195	'64	-	-	-	2	1	-	19/15 79%	1/0 0%	31	14/5 36%	9/3 33%	5/2 40%	1/0 0%	-	-	
21 Kakoko	193	'33	-	-	-	-	-	-	15/9 60%	-	10	6/3 50%	1/0 0%	5/3 60%	1/1 100%	1/1 100%	-	-
11 Siemaszko	230	'33	-	-	-	-	1	-	6/6 100%	1/1 100%	14	15/4 27%	8/2 25%	7/2 29%	3/1 33%	1/1 100%	-	-
19 Jazvic	-	'8	-	-	-	-	-	-	4/1 25%	-	4	-	-	-	-	-	-	-



Ball possession with crossing half-way line

Counter-attack

Open play attack after the opponent team loses the ball. A counter-attack lasts no longer than 20 sec. Speed of moving to the target in counter-attack - not less than 3 meters/sec.

Positional attack

An attack in open play or after set pieces (throw-in or free-kick). Positional attack in open play either lasts more than 20 sec or speed of moving to the target in ball possession is less than 3 meters/sec

Attack after a free-kick or throw-in

An attack which starts with a set piece (corner, throw-in or a free-kick) and its first or second action is a shot on goal or a cross into the box.

Attack after a corner

Team actions after taking a corner kick up to losing ball or opponent's clearing the ball to the central zone

Shot

Sending ball to the opponent's goal with the purpose to score. Shots are clasified following way: accurate (on target), wide (posts and crossbar included) and shots blocked by the opponent.

Key pass

A pass to a partner who is in a goal scoring position (one-on-one situation, empty net etc.) and a pass to a partner that "cuts off" the whole defensive line of the opponent's team (3 and more players) in the attacking phase.

Challenges

All types of challenges on a field. It is a summary measure, which includes struggle for neutral ball, air challenges, dribbles, tackles, losses of a ball after opponent's tackles.

Air challenge

A struggle of two opponents for a ball above their shoulders level.

Dribble

Active action of a player possessing the ball, an attempt to pass opponent by using dribbling. When dribbling succeeds, the opponent has unsuccessful tackle registered.

Tackle and ball loss in a challenge

Active action of a player who tries to tackle the ball from the player possessing it (the opponent in this case has the loss from tackle registered); counteracting opponent's dribbling is also registered as tackling.

Possession

Deliberate movement of a player possessing the ball (not less then 3 touches)

Poor ball control

Losing a ball without challenge as a result of an inaccurate action.

Ball recovery

Player's actions (interception, picking up, won challenge) ending opponent's ball possession and giving a chance of making quick counter-atack.

Loss of a ball

Player's actions (inaccurate pass, lost challenge, etc.) that lead to losing a ball. Loss of the ball is not registered if the ball possession is finished with a foul suffered or a shot.

Speed of attacking actions

Number team's attacking actions per minute of the ball possession.

Speed of accurate passes

Number of accurate passes per minute of the ball possession

Challenge intensity index

number of challenges and interceptions made by defending team per minute opponent's ball possession